#### SALMON RIVER CENTRAL SCHOOL DISTRICT 2024-2025 Budget Presentation

Presented by: Dr. Stanley Harper, Superintendent Natascha Jock, School Business Executive May 8, 2024





# Salmon Rive Central School District Mission Statement

The Salmon River Central School District values academic achievement, cultural diversity, and celebrates individuality within a safe, supportive learning environment.



# 2024-2025 Budget Process and Goals

#### Fiscal Goals

- Develop cost saving measures
- Respectful of overburdened taxpayers
- Remain under the tax cap for the last 12 years
- Continue to explore other sources of funding

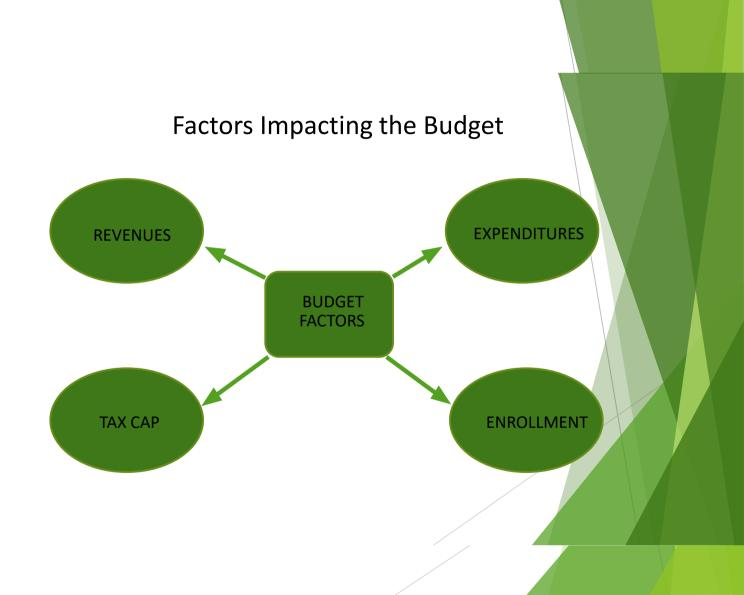
### All While....

- Maintaining student opportunities and programs
- Developing long term planning and use of reserves

#### **Educationally Sound Goals**

- All students will have the necessary skills to enter college or the workforce
- 100% graduation rate
- Provide additional academic, cultural, social and emotional student supports
- All students will demonstrate civility in any setting





# **Budget Revenues**

- State Aid Increasing \$788,763
- 2% Tax Levy increase
- Reserves Using \$1,224,946 to balance budget
- Federal ESSER and ARP Funds expiration
- Cost Savings
  - Retirements
  - Unfilled positions
  - Health Insurance buyouts






# 2% Tax Levy Increase

- The District is mindful of our overburdened taxpayers
- Tax Levy will be \$1,996,719, 2% change from previous year
- Estimated Tax Rate is \$8.20/\$1,000 of assessed home value
- Average homeowner with assessed home value of approximately \$50,000 will pay approximately \$149 with STAR program

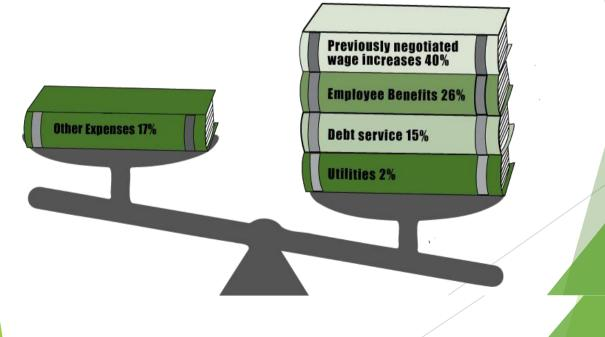




### Budget Drivers – Expenses we can not control

Contractual Salary Increases Benefits Costs – Health Insurance and Retirement Costs Debt Service Costs

Utilities – Fuel, Diesel, Electricity and Propane



# Enrollment

Grade Level	2019-20	2020-21	2021-22	2022-23	2023-24	2024-25
Salmon Elementary	351	287	306	317	301	303
St. Regis Mohawk School	364	357	358	356	345	344
Middle School	310	313	323	313	323	309
High School	434	446	402	398	403	425
Total	1,459	1,403	1,389	1,384	1,372	1,381







# 2024-2025 Budget

<u> </u>					
	2023-2024		2024-2025		Difference
\$	4,841,539	\$	4,848,821	\$	7,282
\$	14,683,665	\$	16,386,755	\$	1,703,090
\$	2,838,500	\$	3,176,500	\$	338,000
\$	17,000	\$	9,000	\$	(8,000)
\$	8,927,000	\$	9,843,814	\$	916,814
\$	5,128,393	\$	3,908,304	\$	(1,220,089)
\$	450,000	\$	500,000	\$	50,000
\$	36,886,087	\$	38,673,194	\$	1,787,107
	2023-2024		2024-2025		Difference
\$	1,972,568	\$	2,011,719	\$	39,151
\$	6,839,140	\$	7,061,872	\$	222,732
\$	185,942	\$	213,175	\$	27,233
\$	252,190	\$	298,190	\$	46,000
\$	27,075,530	\$	27,864,293	\$	788,763
ć	0	\$	0	\$	0
Ş	0	Ŷ	U	Ŷ	•
\$ \$	560,717	\$	1,224,946	\$	(664,229)
	\$ \$ \$ \$ \$	\$    4,841,539      \$    14,683,665      \$    2,838,500      \$    2,838,500      \$    17,000      \$    8,927,000      \$    5,128,393      \$    5,128,393      \$    450,000      \$    36,886,087      2023-2024    \$      \$    1,972,568      \$    6,839,140      \$    185,942      \$    252,190	\$    4,841,539    \$      \$    14,683,665    \$      \$    2,838,500    \$      \$    2,838,500    \$      \$    17,000    \$      \$    17,000    \$      \$    5,128,393    \$      \$    5,128,393    \$      \$    36,886,087    \$      \$    36,886,087    \$      \$    1,972,568    \$      \$    1,972,568    \$      \$    6,839,140    \$      \$    185,942    \$      \$    252,190    \$      \$    27,075,530    \$	\$    4,841,539    \$    4,848,821      \$    14,683,665    \$    16,386,755      \$    2,838,500    \$    3,176,500      \$    17,000    \$    9,000      \$    17,000    \$    9,000      \$    5,128,393    \$    3,908,304      \$    5,128,393    \$    3,908,304      \$    5,128,393    \$    500,000      \$    36,886,087    \$    500,000      \$    36,886,087    \$    38,673,194 <b>2023-2024 2024-2025</b> \$      \$    1,972,568    \$    2,011,719      \$    6,839,140    \$    7,061,872      \$    185,942    \$    213,175      \$    252,190    \$    298,190      \$    27,075,530    \$    27,864,293	\$    4,841,539    \$    4,848,821    \$      \$    14,683,665    \$    16,386,755    \$      \$    2,838,500    \$    3,176,500    \$      \$    17,000    \$    9,000    \$      \$    17,000    \$    9,843,814    \$      \$    8,927,000    \$    9,843,814    \$      \$    5,128,393    \$    3,908,304    \$      \$    5,128,393    \$    3,908,304    \$      \$    5,128,393    \$    3,008,304    \$      \$    5,128,393    \$    3,008,304    \$      \$    5,00,000    \$    \$    \$      \$    450,000    \$    \$    \$      \$    36,886,087    \$    38,673,194    \$      \$    1,972,568    \$    2,011,719    \$      \$    1,972,568    \$    2,011,719    \$      \$    6,839,140    \$    7,061,872    \$      \$    185,942    \$    213,175    \$      \$

# With Voter Support This Budget Preserves & Enhances:

- Smaller Class Sizes
- Advanced Placement Courses
- Academic Intervention Services
- Social and Emotional Programming Supports
- College & Career Pathways
- Continued Investment in Technology
- Initiatives to Increase Graduation Rates
- Expanded Summer Programs
- Additional Sports Opportunities and Extracurricular Activities
- Employee Assistance Program



# **Bus Replacement Plan**

- Average age of buses is 6 years / 80,000 miles
- ➢ 5 year replacement plan
- Annual budget impact after aid: \$8,000
- Purchase (4) 66-passenger busses, not to exceed \$800,000







## **Board Vacancies**

5 Year Term, lastelected incumbent, Scott Premo

Vote for One (1)

Write In Name



5 Year Term, lastelected incumbent, Agnes "Sweets" Jacobs

Vote for One (1)

- Agnes "Sweets" Jacobs
- 5 Year Term, lastelected incumbent, Chrissy Jacobs

Vote for One (1)

Shelley Jacobs



# **Budget Development Timeline**

- ✓ 4/22/24 Board
  Approved Spending
  Plan
- ✓ 5/8/24 Public Hearing, 6pm Board Room
- ✓ 5/21/24 School Budget
  Vote, 12-8pm District
  Board Room, Door 4











